HYUNDAI		55
Tucson (TL)	07/2015 >> 06/2018	
Tucson (TL)	07/2018 >>	
Kona	11/2017 >> 07/2023	
Kona HEV	09/2019 >> 07/2023	
Kona ICE	03/2021 >> 07/2023	
Kona Electric	08/2018 >> 09/2023	
Ioniq Electric	11/2016 >>	
Ioniq Electric	10/2019 >>	
Ioniq Hybrid	10/2016 >>	
Ioniq Plug-in Hybrid	07/2017 >>	
KIA		
Sportage (QL)	01/2016 >> 07/2018	
Sportage (QLE)	08/2018 >>	
Ceed 5-doors (CD)	07/2018 >>	
Ceed Sportswagon (CD)	07/2018 >>	
Ceed Sportswagon PHEV	01/2020 >>	
ProCeed	01/2019 >>	
XCeed	09/2019 >>	
XCeed PHEV	03/2020 >>	
Sorento (UM)	03/2015 >> 08/2018	
Sorento (UMPE)	09/2018 >>	
Rio (YB)	02/2017 >>	
Stonic (YB)	09/2017 >>	Part No: KI-132-07MU
Stonic	09/2020 >>	Part NO: K1-152-07MU
e-Niro	08/2019 >>	
e-Soul	10/2019 >>	

Product overview

## **IMPORTANT!**

This electric kit has to be installed by a professional workshop or a suitable gualified person.

The installation instructions must have been read and fully understood before the start of any installation. Please contact your wiring kit provider or the hotline shown in the footer should vou need assistance!

Make sure the vehicle is approved/homologated by the manufacturer to tow a trailer!

Also please check that there is a definite compatibility between this vehicle and the electric kit!

Following the installation of the electric kit, the fitting instructions should be kept together with the vehicle service document and vehicle handbook. The fitting instructions contain important information relating to the use and function of the towing kit as well as for any diagnostic or activation process, that might have to be repeated in the future (e.g. after the performance of a vehicle software update).

All warranty claims will be forfeited if the electric kit or components contained therein are used incorrectly or modified. If a towing socket adaptor has been used to connect to the trailer or bike rack, this must be removed from the trailer socket once the trailer or bike rack has been disconnected

If the trailer or bike rack is not equipped with a rear fog lamp, depending on the towing vehicle type, the correct function of the towing kit cannot be guaranteed. In such cases, a rear fog lamp should be retro fitted.

This towing electric kit will not be covered under warranty if any technical or electrical modifications or software updates have been performed by the vehicle manufacturer after the initial commissioning of the kit. That applies especially to modifications or updates which may cause malfunctions in the trailer socket or any other part of the trailer electrical equipment!

Depending on the type of trailer module used in this electric kit, diagnostic interrogation with the vehicle's electrical system may be limited or will not function. The error memory inside the trailer module may not be able to be accessed by vehicle manufacturers diagnostic system.

Error logs relating to the trailer electrical equipment, that may be generated in the vehicle manufacturers diagnostic system as a result of a test procedure, may be due to the incorrect installation of the towing electric kit or the false activation of the trailer module.

We always recommend whenever possible, the following troubleshooting process:

An analysis of the vehicle's error memory and possibly clearing of all faults before the start of the installation!

Try disconnecting the trailer module from the towing harness and re-start the fault clearing process!

→ If in doubt, limit the time for troubleshooting to a max of 0,5 hours and call our Technical Support Team!

Please follow our instructions carefully and always test the towing electrics using a true lighting board or a specifically designed bulb tester. If an LED tester is used, ensure it is equipped with correct load resistors or malfunctions will occur!

1/4

This instruction is subject to changes and we reserve the right to make changes to design, colour etc.

All of the data and illustrations may not be an exact representation but the text contained in this instruction must be observed!

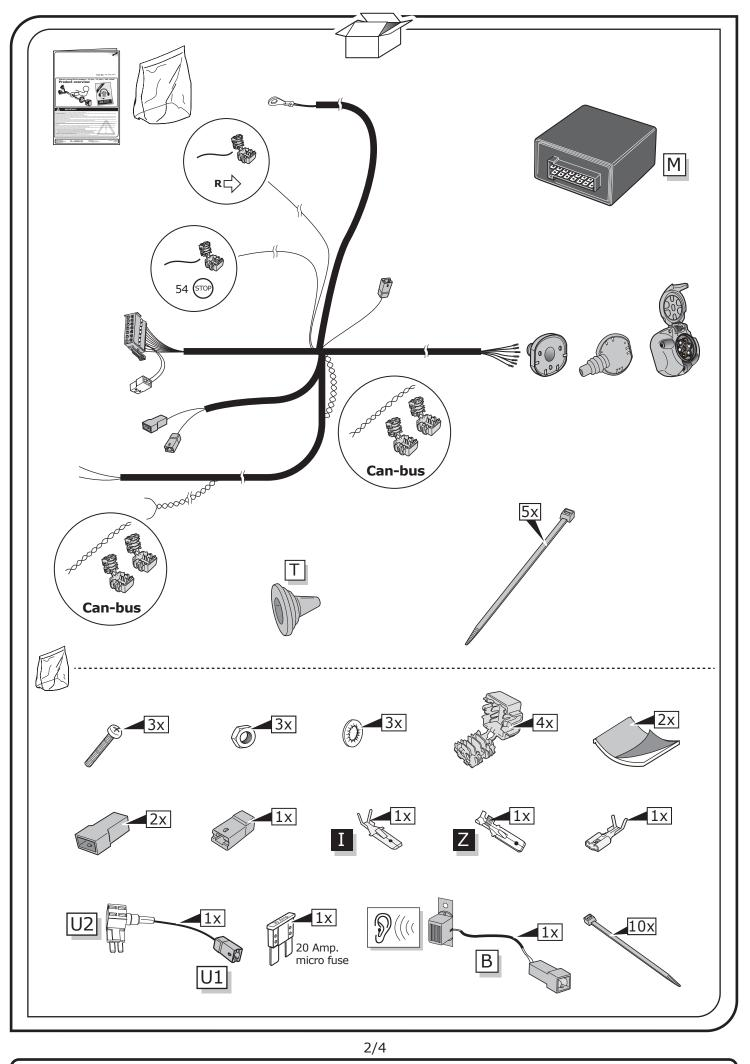
ECS UK c/o 3 Hardman Street Manchester M3 3AT

4

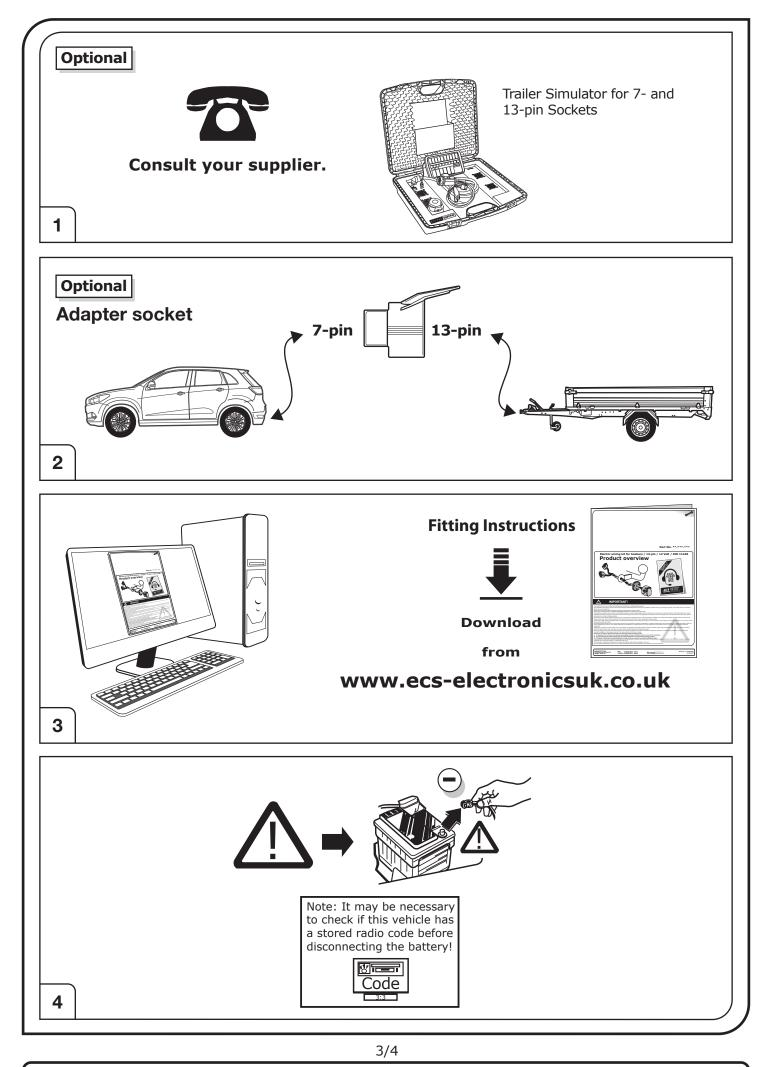
SALE: +44 (0) 1625 462281 TECHNICAL: +44 (0) 7440 202052 WEB: www.ecs-electronicsuk.co.uk

Email-sales: uksales@ecs-elecrtronics.com Email-technical: ukts@ecs-electronics.com

Revision: 10 / 04.10.2023 KI-132-07MU



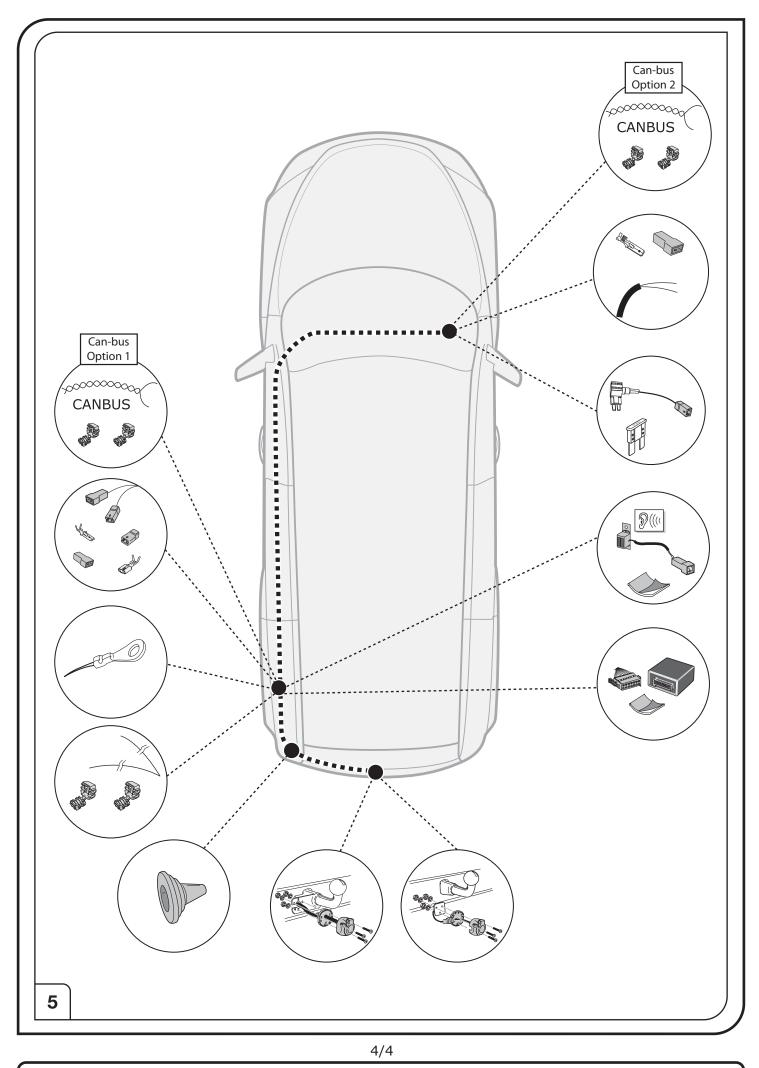
SALE: +44 (0) 1625 462281 TECHNICAL: +44 (0) 7440 202052 WEB: www.ecs-electronicsuk.co.uk Email-sales: uksales@ecs-elecrtronics.com Email-technical: ukts@ecs-electronics.com Revision: 10 / 04.10.2023 KI-132-07MU



ECS UK c/o 3 Hardman Street Manchester M3 3AT

SALE: +44 (0) 1625 462281 TECHNICAL: +44 (0) 7440 202052 WEB: www.ecs-electronicsuk.co.uk

Email-sales: uksales@ecs-elecrtronics.com Email-technical: ukts@ecs-electronics.com



ECS UK c/o 3 Hardman Street Manchester M3 3AT

SALE: +44 (0) 1625 462281 TECHNICAL: +44 (0) 7440 202052 WEB: www.ecs-electronicsuk.co.uk

Email-sales: uksales@ecs-elecrtronics.com Email-technical: ukts@ecs-electronics.com Revision: 10 / 04.10.2023 KI-132-07MU